

#### **Explanatory notes**

#### **Attainment: JPAF Steps**

The Jersey Primary Assessment Framework (JPAF) is used by all Government of Jersey primary schools to assess pupil attainment. Under the JPAF the terms 'Emerging', 'Developing', and 'Secure' are used to show the extent to which a pupil has understood and can apply what they have been taught across the year from the Jersey Curriculum.

When pupils reach the end of a Key Stage (i.e. Year 2 and Year 6), a teacher assessment will be completed. For most pupils, the assessment judgements (JPAF Steps) will correspond with the curriculum objectives for the chronological year group that they are in. For example, a pupil in Year 6 may be assessed as 6 Emerging, 6 Developing or 6 Secure. Pupils assessed against curriculum objectives below their chronological year group are likely to have identified Special Educational Needs and/or Disabilities (SEN/D), or other significant barrier(s) to learning.

#### **Attendance**

Attendance measures represent the percentage of all available sessions that were attended by pupils (there are two sessions available in each school day: am and pm sessions). The overall attendance rate represents the percentage of sessions attended by all pupils in the school. The data does not include pupils that are not of compulsory school age i.e. nursery.

#### **Measures for Jersey**

Measures of attainment and progress for Jersey reflect all pupils in all Government of Jersey schools (non-fee paying and fee-paying) and non-maintained schools, but exclude pupils in special schools. Attendance rates for Jersey are calculated across Government of Jersey schools only, both non-fee paying and fee-paying.

#### **Pupil numbers - Characteristics**

Pupil numbers reflect pupils in Nursery to Year 6 recorded in the January 2022 school census.

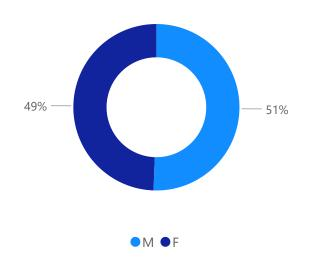


### Characteristics

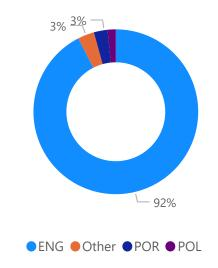
Les Landes School Vicki Charlesworth Head Teacher

186
Pupils At School

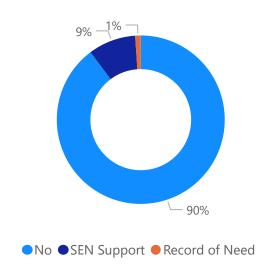
#### Gender



### First Language



### Special Educational Need and/or Disability



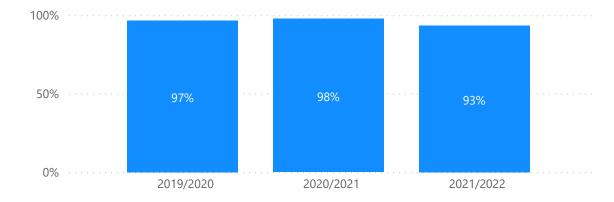


### Attendance

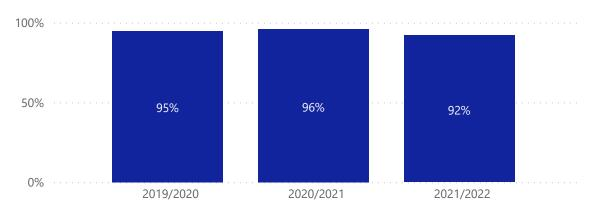
Attendance measures represent the percentage of all available sessions that were attended by pupils (there are two sessions available in each school day: am and pm). The overall attendance rate represents the percentage of sessions attended by all pupils in the school. The data does not include pupils that are not of compulsory school age i.e. nursery.

Please note: School attendance rates have been adjusted to account for the impact of the pandemic (school closures, isolating and shielding), however confirmed cases of Covid are included in the attendance rate.

#### School Attendance Rate



#### Jersey Attendance Rate





# End of KS1 attainment (Yr2)

Under the JPAF, the terms 'Emerging', 'Developing', and 'Secure' are used to show the extent to which a pupil has understood and can apply what they have been taught at the end of each academic year. For most pupils, the assessment judgements will correspond with the curriculum objectives for the chronological year group that they are in. For example, a pupil in Year 2 may be assessed as 2 Emerging, 2 Developing or 2 Secure. Pupils assessed against curriculum objectives below their chronological year group are likely to have identified Special Educational Needs (SEN), or other significant barrier(s) to learning.

Reading
---------

were assessed as Developing or Secure within their Year Group at the end of KS1. This compares to of pupils at Les Landes

### Writing

were assessed as Developing or Secure within their Year Group at the end of KS1. This compares to 87% across all schools 85% of pupils at Les Landes

### **Mathematics**

Les Landes 85% of pupils at were assessed as Developing or Secure within their Year Group at the end of KS1. This compares to **90%** across all schools



## End of KS2 attainment (Yr6)

Under the JPAF, the terms 'Emerging', 'Developing', and 'Secure' are used to show the extent to which a pupil has understood and can apply what they have been taught at the end of each academic year. For most pupils, the assessment judgements will correspond with the curriculum objectives for the chronological year group that they are in. For example, a pupil in Year 6 may be assessed as 6 Emerging, 6 Developing or 6 Secure. Pupils assessed against curriculum objectives below their chronological year group are likely to have identified Special Educational Needs (SEN), or other significant barrier(s) to learning.

### Reading

of pupils at Les Landes were assessed as Developing or Secure within their Year Group at the end of KS2. This compares to 90% across all schools

### Writing

77% of pupils at Les Landes were assessed as Developing or Secure within their Year Group at the end of KS2. This compares to 89% across all schools

### **Mathematics**

77% of pupils at Les Landes were assessed as Developing or Secure within their Year Group at the end of KS2. This compares to 87% across all schools



## **Attainment Summary**

The Jersey Primary Assessment Framework (JPAF) is used by all Government of Jersey primary schools to assess pupil attainment. Under the JPAF the terms 'Emerging', 'Developing', and 'Secure' are used to show the extent to which a pupil has understood and can apply what they have been taught across the year from the Jersey Curriculum.

When pupils reach the end of a Key Stage (i.e. Year 2 and Year 6), a teacher assessment will be completed. For most pupils, the assessment judgements (JPAF Steps) will correspond with the curriculum objectives for the chronological year group that they are in. For example, a pupil in Year 6 may be assessed as 6 Emerging, 6 Developing or 6 Secure. Pupils assessed against curriculum objectives below their chronological year group are likely to have identified Special Educational Needs (SEN), or other significant barrier(s) to learning.

		Year 2	
Name	% Secure	% Developing Or Above	% Emerging Or Above
Mathematics	62%	85%	92%
Reading	65%	88%	96%
Writing	54%	85%	96%

Year 6				
Name	% Secure	% Developing Or above	% Emerging Or Above	
Mathematics	45%	77%	86%	
Reading	55%	82%	86%	
Writing	50%	77%	86%	